

Our school has 52.6% boys and 47.4% girls.

Our school has 10.18% children eligible for FSM and 11.19% for Pupil Premium Funding.

We have 93 children on the SEND register (10.4%) and 20 of those children currently have EHC Plans in place.

There are 26 different ethnicities known to us. In summary,

White - British = 51.8%

White - any other white and mixed background = 14.2%

Pakistani and Mirpuri Pakistani = 11.7%

Indian and Bangladeshi = 3.7%

Arab = 2%

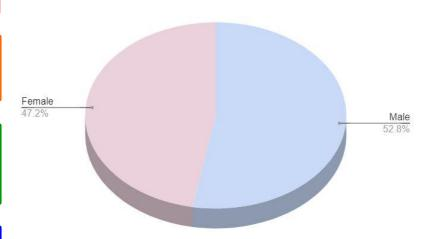
Chinese = 2.8%

Black (Nigerian, Somali, Caribbean and African) = 1.2%

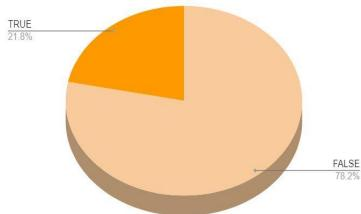
Other mixed background and other Asian = 6.6%

Total of other ethnic group, those less than 1% and those unknown = 5.8%

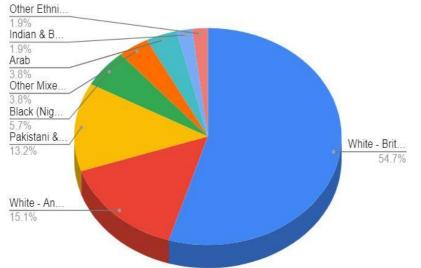
## Count of Gender



## Count of SEND



Count of Ethinicity



## Count of Pupil Premium

